DRG. NO. MEC/11/06QN/TS/03

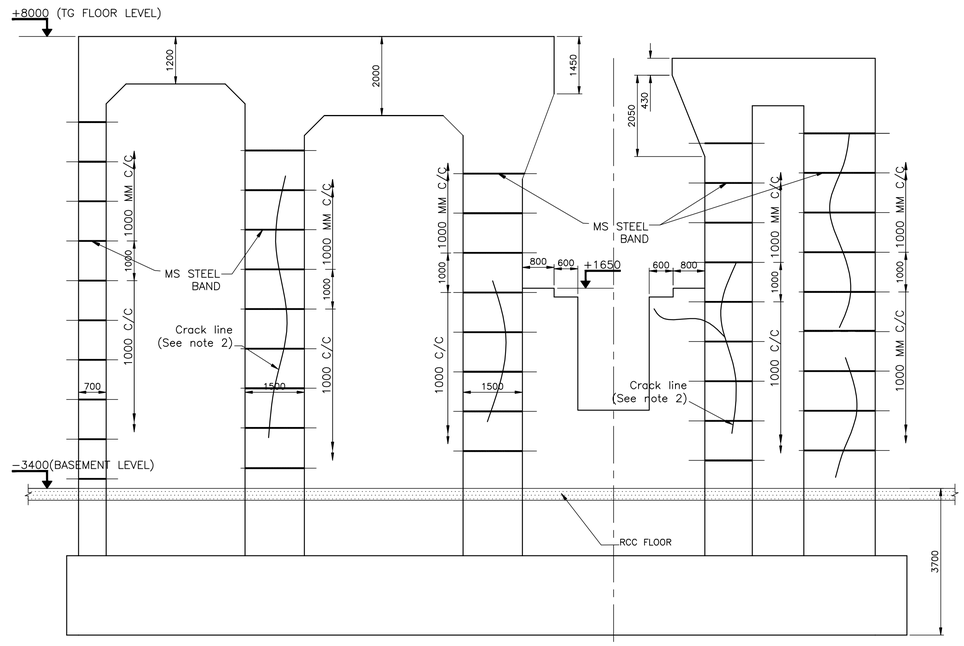

SECTION 2–2

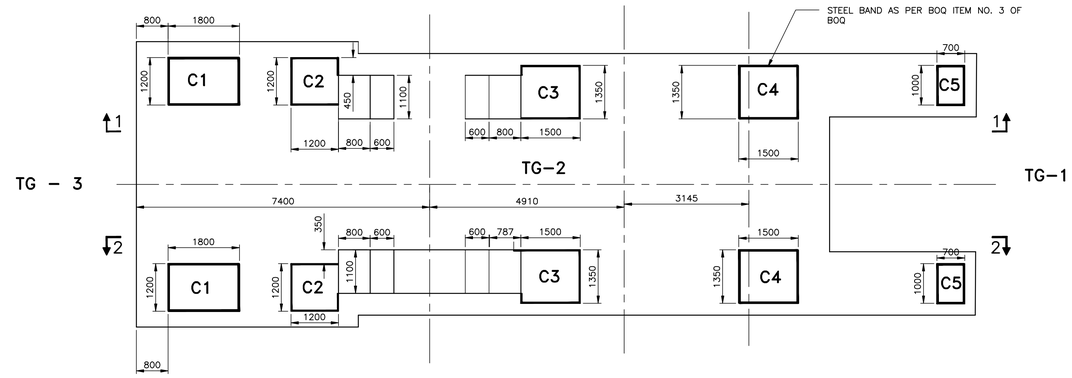

PLAN AT ELEVATION +1650 LEVEL
(TG 2 & TG–3 ARE SIMILAR)

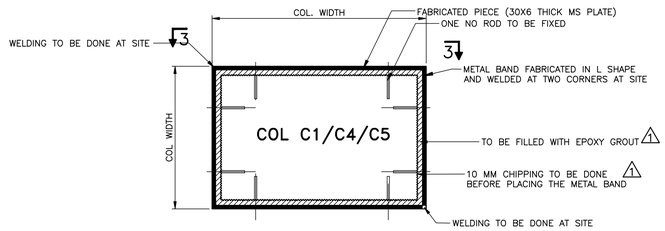

TYPICAL DETAIL OF METAL BAND TO BE FIXED ALROUND OF COLUMN

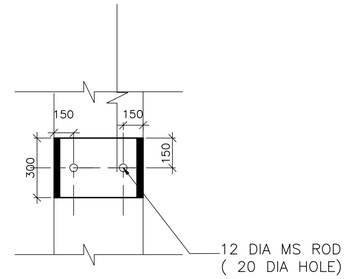

SECTION 3–3

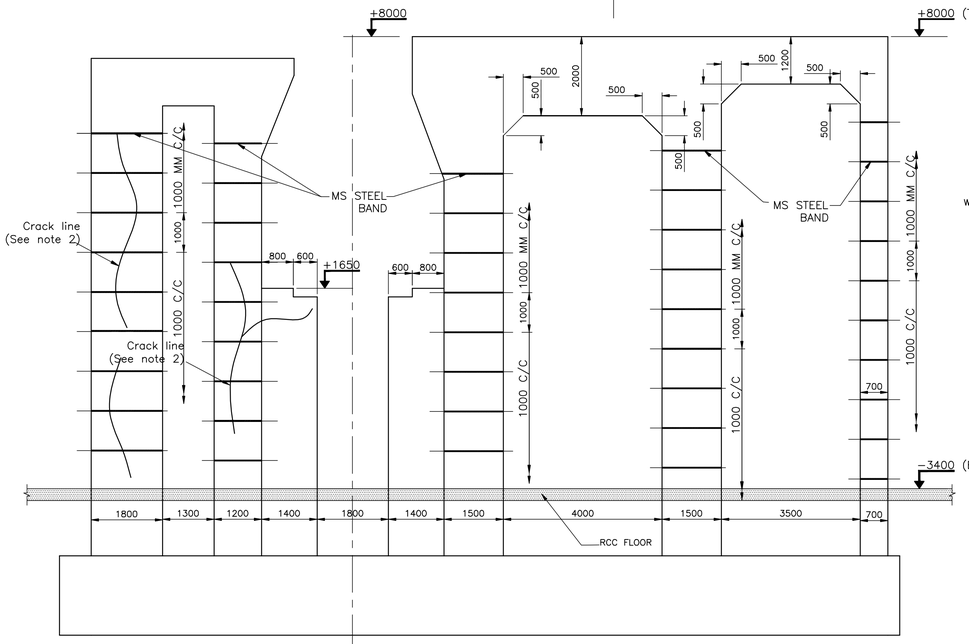

SECTION 1–1

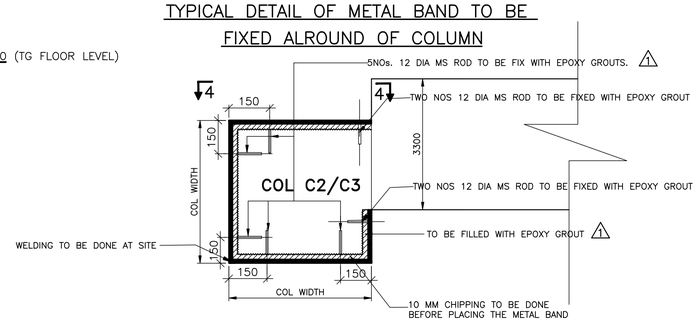

TYPICAL DETAIL OF METAL BAND TO BE FIXED IN COLUMN DISCONTINEOUS AT ONE SIDE

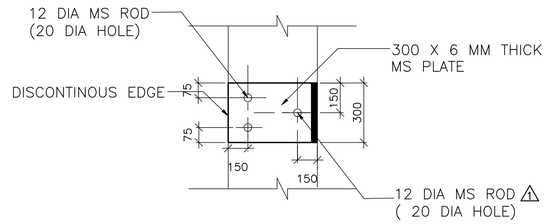

SECTION 4–4

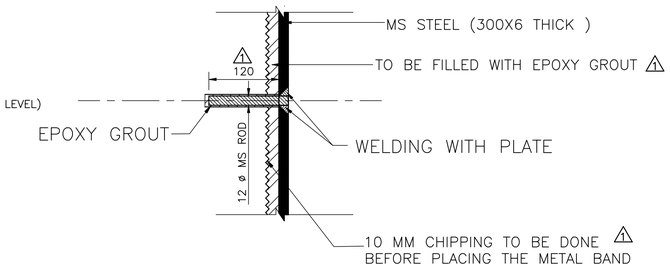

DETAIL OF FIXING ROD WITH MS PLATE

NOTE:–

1. ALL DIMENSIONS AND LEVELS ARE IN MM AND ONLY FIGURED DIMENSIONS SHALL BE FOLLOWED.
2. THE CRACKS SHALL BE REPAIRED AS PER METHODOLOGY DESCRIBED IN TECHANICAL SPECIFICATION.

REV/SEC	CONCURRED BY
0	

REV.NO.	DATE	ZONE	DESCRIPTION	BY	VERIFIED
1			AS PER MARKED		

REVISIONS

REFERENCES	DRG. NO.

THIS DRAWING IS THE PROPERTY OF MECON AND IS ISSUED FOR THE SPECIFIC PROJECT MENTIONED THEREIN. THIS IS NOT TO BE COPIED OR USED FOR OTHER PROJECTS UNLESS EXPRESSLY PERMITTED BY MECON.

BOKARO POWER SUPPLY COMPANY LIMITED

मैकॉन लिमिटेड
MECON LIMITED

SECTION	CIVIL
LOCATION	RANCHI
DESIGNED	
DRAWN	
CHECKED AND VERIFIED	
APPROVED	SIG.
	DATE

TG FOUNDATION OF UNIT 2 & 3

REPAIR SCHEME OF COLUMN OF DECK SLAB

DRG. NO. MEC/11/Q6QN/TS/03

SHEET 1 OF 1 | REV 1